S45XCS | Boom Lift

Working height Horizontal outreach

Closed length Closed height Closed width Platform size Rotation Max SWL Weight

15.56m 11.02m

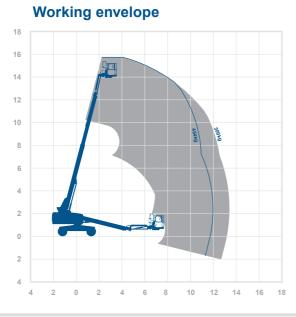
9.47m 2.51m 2.49m 2.44m x 0.91m Continuous 454kg 7394kg

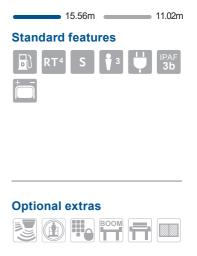
Alternative machines

460SJHCS

Manufacturer

Genie





0345 745 0000 nationwideplatforms.co.uk



Understanding this Product Specification Sheet

This product specification sheet is designed to help you better understand the capabilities and key features of the piece of equipment and whether it will meet your requirements.

The working envelope with height/reach indicator provides a quick visual reference to assist your equipment selection.

If you are unsure about any aspect of this piece of equipment, or would like more information to assist with your selection, please call our expertly trained staff on 0345 745 0000

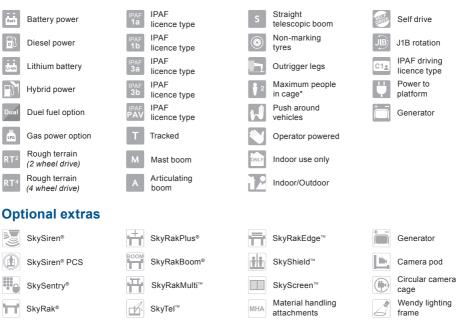
Height and outreach

Working height

Horizontal outreach

Working height Horizontal outreach Dissed height Dissed width Katalon Platform height Mac SWL Weight Deck size	11.2m 3m 2.53m 1.99m 1m 345' 9.2m 200g 200g 2050g 2050g 0.62m x 0.876m	Alternative machines Sarto Sarto Sartos Manufacturer Dirgi
Working envelope		11.2m an Standard Features To go () N (2)
		Optional extras

Standard features



*The number refers to indoor or outdoor uses. Call us for details.

Please note that all technical information referred to in this document is intended for guidance purposes only and does not act as a replacement for the manufacturer's specification or equipment user guides which should be referred to prior to placing your order. No responsibility can be accepted in the event that this document contains any errors, omissions or data that is different from that in the manufacturer's specification or equipment user guides.