## HR15NB | Boom Lift

#### Working height Horizontal outreach

Closed length Closed height Closed width Platform size Rotation Max SWL Weight

#### 15.4m 9.6m

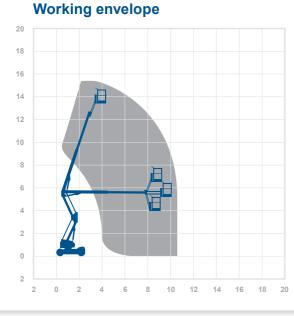
5m 2.1m 1.50m 1.50m x 0.70m 355° 225kg 6680kg

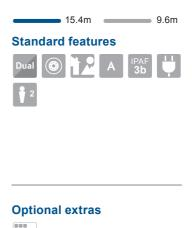
## Alternative machines

HR15NBS - Z45BJ

#### Manufacturer

Niftylift





### 0345 745 0000 nationwideplatforms.co.uk



# Understanding this Product Specification Sheet

This product specification sheet is designed to help you better understand the capabilities and key features of the piece of equipment and whether it will meet your requirements.

The working envelope with height/reach indicator provides a quick visual reference to assist your equipment selection.

If you are unsure about any aspect of this piece of equipment, or would like more information to assist with your selection, please call our expertly trained staff on 0345 745 0000

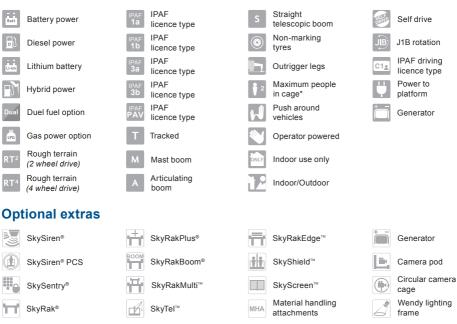
#### Height and outreach

Working height

Horizontal outreach



#### **Standard features**



\*The number refers to indoor or outdoor uses. Call us for details.

Please note that all technical information referred to in this document is intended for guidance purposes only and does not act as a replacement for the manufacturer's specification or equipment user guides which should be referred to prior to placing your order. No responsibility can be accepted in the event that this document contains any errors, omissions or data that is different from that in the manufacturer's specification or equipment user guides.